# **GOLD MONITOR**

## IN-ROOM, IN-WALL



### **GOLD MONITOR**

#### IN-ROOM. IN-WALL

Triad's Gold Monitors are the benchmark of custom speakers—distinguished among the industry for high-fidelity audio. These speakers may be used full range in mid-sized, high-end media rooms or paired with Triad Subs in larger rooms for stunning, articulate rendering of music and movie soundtracks. Each monitor uses two Scan-Speak Revelator® drivers, acclaimed as some of the finest performers in the business, and a revolutionary Scan-Speak ring radiator tweeter with response extending to 50 kHz.

Handcrafted in the US using the finest materials and components, Triad's fully engineered, sealed, and internally braced MDF enclosures deliver intricate acoustics and effortless playback, actualizing the artist's intent. Triad's Gold Monitors offer a professional-grade audiophile experience, achieving unobtrusive elegance while retaining the integrity of sound.

Triad's Gold Monitors will reveal superior levels of detail and dynamics, making familiar music new, their studio-grade design maintaining faithful reproduction at all playback levels, from a whisper to a roar.

## **FEATURES**

- Compact design
- Fully engineered, premium MDF enclosure
- Acoustic suspension
- Custom paint matching available
- Braced enclosure keeps sound from bleeding into adjacent rooms

#### IN-ROOM

- · Acoustic cloth grill
- Three-way design
- · Veneer finishes available

### IN-WALL

- AcoustiPerf frameless metal grill
- Two-way design



## GOLD MONITOR IN-ROOM, IN-WALL

#### **SPECIFICATIONS**

MATERIALS	IN-ROOM
Tweeter size	(1) 1" (25 mm)
Tweeter type	Fabric dome
Woofer size	(2) 6 <sup>1</sup> / <sub>4</sub> " (16 cm)
Woofer type	Paper/fiber blend

#### IN-WALL/6

(1) 1" (25 mm)

Fabric dome
(2) 6 1/4" (16 cm)

Paper/fiber blend

#### **PERFORMANCE**

Recommended amplifier power Impedance Sensitivity (dB @ 2.83V, 1 m) Frequency response (+/- 3 dB)

#### IN-ROOM

100 - 400W 4 ohms 92 dB 60 Hz - 30 kHz

#### IN-WALL/6

100 - 400W 4 ohms 92 dB 60 Hz - 20 kHz



#### **DIMENSIONS**

Cabinet specifications (L × W × D) Hole cutout (L × W)

Frameless grill dimensions  $(L \times W)$ 

Product weight (ea.) Shipping weight (ea.)

#### IN-ROOM

19 <sup>3</sup>/<sub>8</sub> × 9 <sup>7</sup>/<sub>8</sub> × 12 <sup>1</sup>/<sub>4</sub>" (49.2 × 25.1 × 31 cm)

-

40 lb (18.1 kg) 43 lb (19.5 kg)

#### IN-WALL/6

 $26 \times 13^{1/2} \times 5^{15/16}$ " (66 × 34.3 × 15 cm)

26 ½ × 13 ½ (66.3 × 34.6 cm)

26 <sup>11</sup>/<sub>16</sub> × 14 <sup>3</sup>/<sub>16</sub>" (67.8 × 36.1 cm)

Ρ

35 lb (15.9 kg) 39 lb (17.7 kg)

## PRODUCT NUMBERS IN-ROOM

NCB size

 Painted finish
 26005-4000-2

 Veneer finish
 26005-6000-2

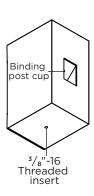
 Pedestal (6")
 26028-4000-2

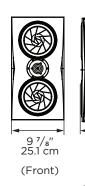
#### IN-WALL/6

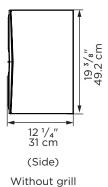
46505-1000-3

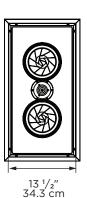
#### **DIMENSIONS**

IN-ROOM

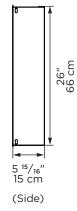


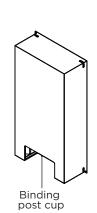












IN-WALL